



PLAN



Looking for the
Best Price!

GTN EAZY

Monthly data limit	Monthly Fee (tax incl.)
3GB	1,200 JPY
10GB	2,200 JPY
30GB	4,200 JPY
50GB	6,200 JPY

Notes/Other Fees (tax incl.)	
Payment system	Postpaid
Initial Fee	3,300JPY
MNP	Available
Data Carry Over	Available
Data Charge	550JPY/500MB
Call Charge	22JPY/30sec.
SMS	Domestic 3.3JPY/ International 100JPY(per message)
Network	docomo



No Data Limit!

GTN 5G Unlimited

Monthly data limit	Monthly Fee (tax incl.)
Unlimited Data	4,048 JPY

Notes/Other Fees (tax incl.)	
Payment system	Postpaid
Initial Fee	3,300JPY
MNP	N/A
Data Carry Over	N/A
Data Charge	—
Call Charge	22JPY/30sec.
SMS	Domestic 3.3JPY/ International 100JPY(70 character)
Network	Rakuten



High Speed Internet!

GTN 5G Blaze

Monthly data limit	Monthly Fee (tax incl.)
5GB	1,480JPY
15GB	2,880 JPY
25GB	4,480 JPY

Notes/Other Fees (tax incl.)	
Payment system	Postpaid
Initial Fee	3,300JPY
MNP	N/A
Data Carry Over	N/A
Data Charge	550JPY/1GB
Call Charge	27.5JPY/30sec.
SMS	Domestic 3.3JPY/ International 100JPY(per message)
Network	Softbank

About the Registration

◆Required Documents

- ①Passport
- ②ID with overseas address
- ③Certificate of Eligibility (COE) or VISA stamp page photo

◆Application Period

2026/2/12 ~ 3/25

Please apply within the specified period.

Apply Now!



Scan or Click here!

About SIM Pickup

Event Date & Time : ①2026, April 1: 11:00 AM–2:00 PM

②2026, April 6: 11:00 AM–3:00 PM

Location : YNU the University Hall

Required Documents : ①Passport②ID with overseas address (e.g., ID card)

Contacts

Global Trust Networks Co.,Ltd.



03-5155-4673



info@gtn-mobile.com

Business hours : 10:00A.M.~6:30P.M.(Japan Time)

Supporting Languages

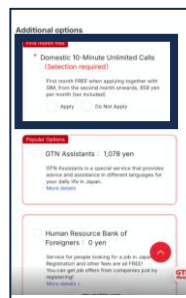

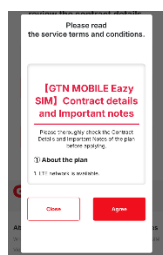
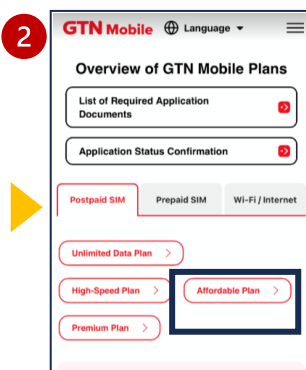
- Japanese●English●Chinese
- Korean●Vietnamese
- Nepal●Indonesian
- Burmese●Portuguese
- Hindi●Myanmar

Application Flow (e.g. GTN EAZY 3 GB)

1
Apply Now!



Scan or Click here!



STEP 1
Scan the QR code
or Click the link

STEP 2
Redirected to
Homepage→Select the
plan you want to apply.

STEP 3
In the 'Are you
Currently in Japan?'
section, choose [No].

STEP 4
Please Click [Review]
for both[Terms of
Service &...]and[I
agree to the
handling...]

STEP 5
Select your preferred
plan.

※Choose optional
services if needed.

Click if you want to
purchase a
smartphone.

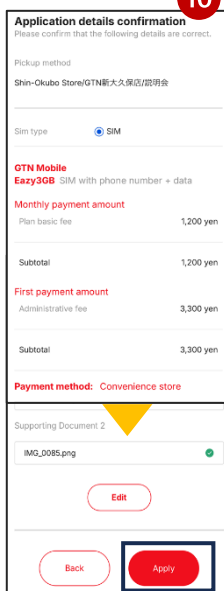
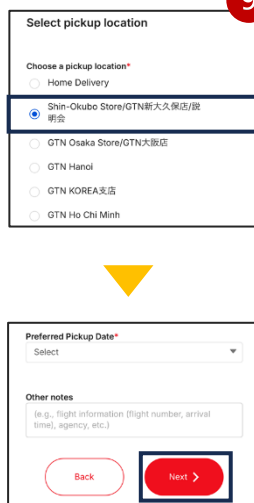
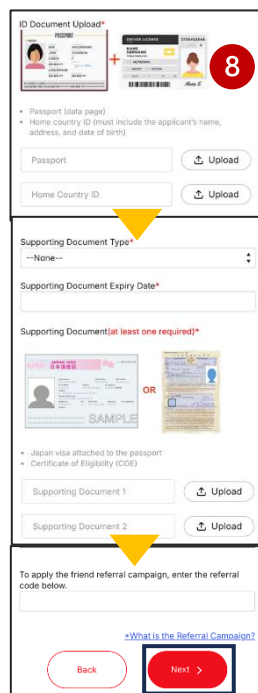
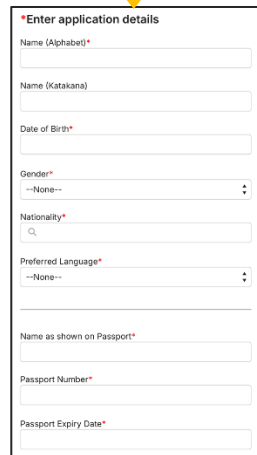
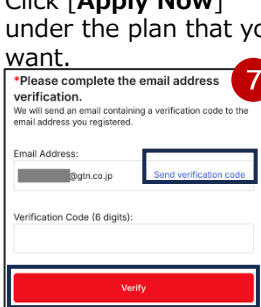
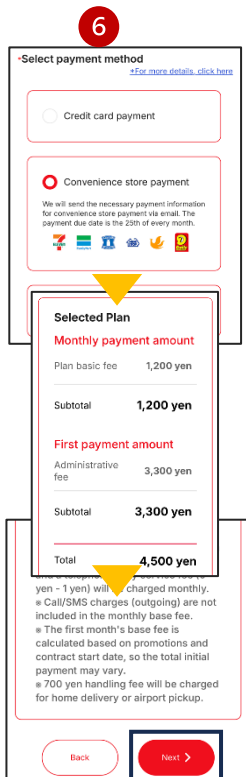
Click [Apply Now]
under the plan that you
want.

Check the required
documents and
Click[Preparation OK]

Check the details and
Click [Agree].

Click the [Next] button
after agree with the
conditions

Click if you want to
purchase a
smartphone.



STEP 6
Select payment
method
Confirm payment
amount
Click [Next]

STEP 7
Enter your email address and
Click [Send verification code]
Enter the verification code
received via email and verify
[*] Fill all required fields.

STEP 8
**Upload identification
documents:**
•Photo page of your
passport
•ID from your home
country
•CoE or passport visa
and Click [Next]

STEP 9
Select [Shin-Okubo Store]
Select your preferred
pickup date → select the
nearest date.
Enter [YNU] in the 'Other
notes' section and Click
[Next].

STEP 10
Review your
application
details and Click
[Apply]
Application completed!